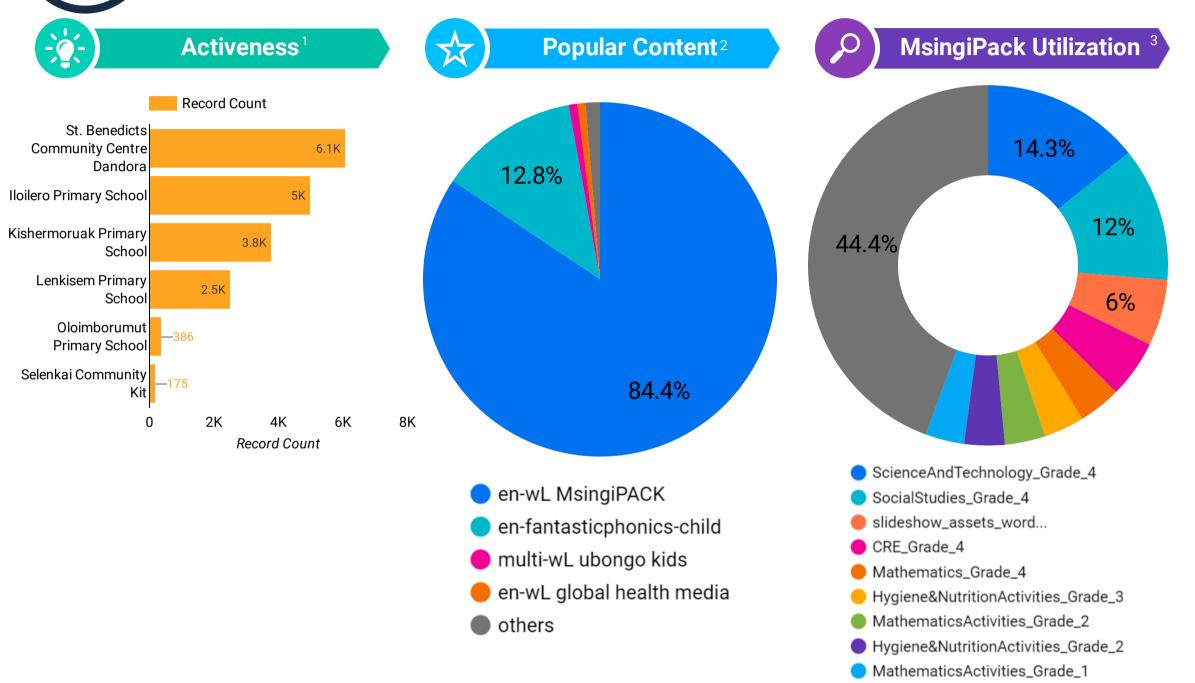
Activeness and Content Consumption

Digital Learning Projects - Kenya

From March , 2021 To May, 2022



others

Sourcing

Learn

1. Data is aggregated from the record count of all downloads and total hits (visited resources) for the total duration.

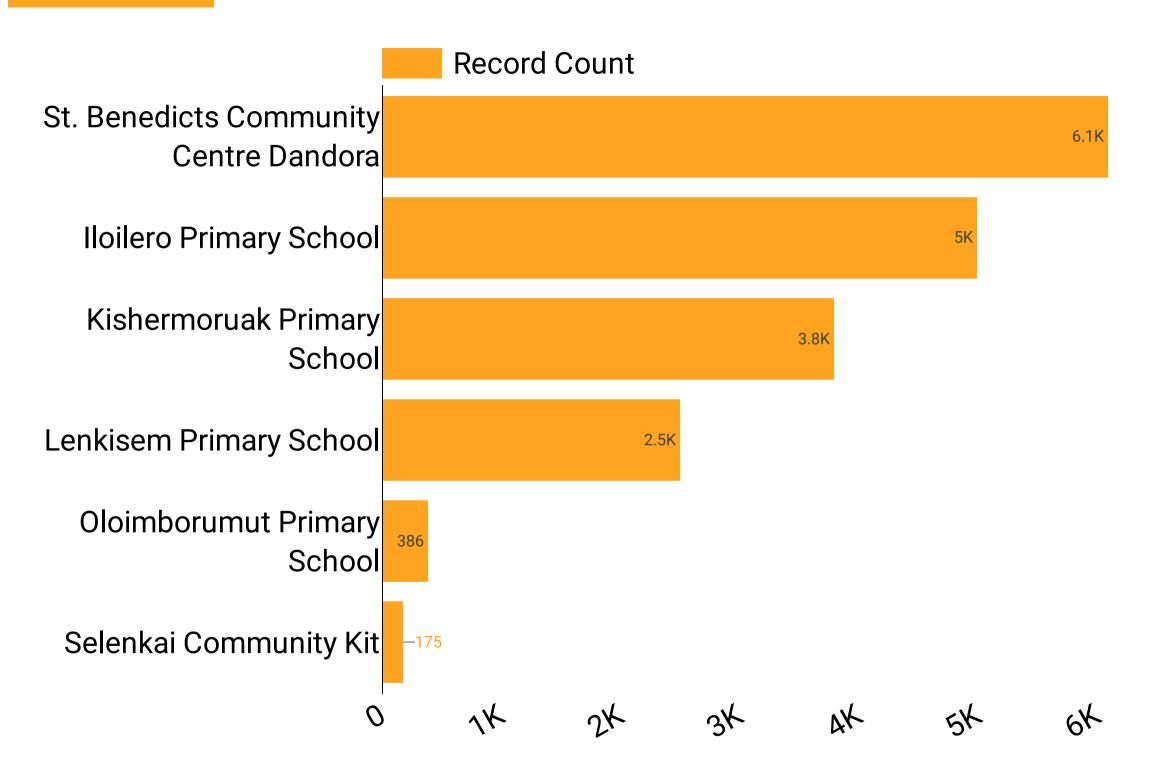
2. Data is aggregated from the record count of all modules for the total duration.

3. Data is aggregated from the record count of all topics in MsingiPack modules.

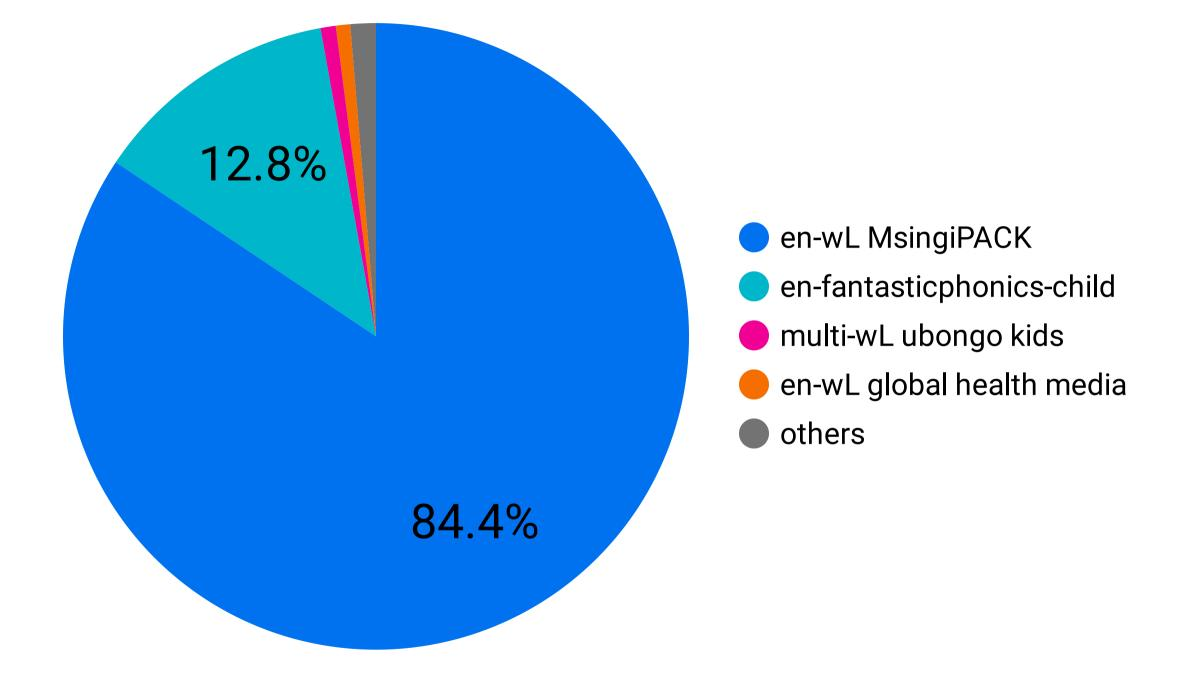
Activeness Data

Project	Record Count -	Total Hits
St. Benedicts Community Centre Dandora	6,091	25,324
Iloilero Primary School	4,988	30,350
Kishermoruak Primary School	3,793	9,352
Lenkisem Primary School	2,500	10,486
Oloimborumut Primary School	386	2,486
Selenkai Community Kit	175	438

1-6/6 < >



Modules	Record Count •	
en-wL MsingiPACK	15,132	
en-fantasticphonics-child	2,291	
multi-wL ubongo kids	141	
en-wL global health media	133	
en-wL iLearnabout	84	
en-fantasticphonics-adult	82	
en-blockly-games	19	
sw-wL Bible	19	
en-radiolab	9	
en-women-in-african-history	6	
en-wlCOVID19 vaccine	5	
en-namibia-sample	5	
en-wassce	4	
en-saylor	3	
	1-14/14 🔇 📏	



Modules	Topics	Total Hits 🔹
en-wL MsingiPACK	ScienceAndTechnology_Grade_4	11,190
en-wL MsingiPACK	SocialStudies_Grade_4	9,434
en-wL MsingiPACK	CRE_Grade_4	4,048
en-wL MsingiPACK	Mathematics_Grade_4	2,990
en-wL MsingiPACK	Hygiene&NutritionActivities_Grade_3	2,856
en-wL MsingiPACK	MathematicsActivities_Grade_2	2,850
en-wL MsingiPACK	Hygiene&NutritionActivities_Grade_2	2,848
en-wL MsingiPACK	MathematicsActivities_Grade_1	2,742
en-wL MsingiPACK	EnvironmentalActivities_Grade_3	2,688
en-wL MsingiPACK	EnglishActivities_Grade_1	2,440
en-wL MsingiPACK	MathematicsActivities_Grade_3	2,318
en-wL MsingiPACK	Hygiene&NutritionActivities_Grade_1	2,040
	1 - 56 ,	/56 < >

